# **TC8000** Series



**Accessories Guide** 

©2016 ZIH Corp and/or its affiliates. All rights reserved. Zebra and the stylized Zebra head are trademarks of ZIH Corp registered in many jurisdictions worldwide. All other trademarks are the property of their respective owners.

### CONTENTS

- I. TC8000 Series Configuration Guide
- **II. TC8000 Series Accessories**



# TC8000 Configuration Guide





### **TC8000 Configuration Matrix**

CONFIGURATION OPTIONS:	ТС80хх	OPTION	DESCRIPTION
Wireless Option	TC80NX-XXXXXXXXXX	Ν	WLAN 802.11 a/b/g/n and Bluetooth Low Energy 4.0
RFID	TC80X <mark>0</mark> -XXXXXXXXXX	0	None
	TC80XH-XXXXXXXXXX	Н	HF RFID Radio with NFC
Scan Engine	TC80XX-AXXXXXXXXX	А	SE965 1D Laser
	TC80XX-1XXXXXXXXX	1	SE4750SR 2D Imager
	TC80XX-2XXXXXXXXX	2	SE4750MR 2D Imager
	TC80XX- <b>3</b> XXXXXXXXX	3	SE4850 2D ERI Imager (Bookable now, ships Dec, 2016)
Camera	TC80XX-X0XXXXXXXX	0	None
	TC80XX-X1XXXXXXXX	1	8MP Color Camera
Display	TC80XX-XX <mark>0</mark> XXXXXXX	0	Color 4" Diagonal VGA
Memory	TC80XX-XXX <mark>0</mark> XXXXXX	0	1 GB RAM / 4 GB Flash
	TC80XX-XXX1XXXXXX	1	1 GB RAM / 8 GB Flash
	TC80XX-XXX2XXXXXX	2	2 GB RAM / 16 GB Flash (Available Dec, 2016)
Operating System	TC80XX-XXXXKXXXXX	К	Android
Sensors	TC80XX-XXXXX <mark>0</mark> XXXX	0	None
	TC80XX-XXXXX1XXXX	1	Accelerometer Only
	TC80XX-XXXX2XXXX	2	Proximity and Accelerometer
	TC80XX-XXXXX3XXXX	3	Accelerometer, Gyro, Digital Compass
	TC80XX-XXXXX4XXXX	4	Proximity, Accelerometer, Gyro, Digital Compass
Audio	TC80XX-XXXXX1XXX	1	One Display Side Microphone
	TC80XX-XXXXX2XXX	2	
Additional Features	TC80XX-XXXXXXX <mark>0</mark> XX	0	None
	TC80XX-XXXXXXCXX	С	Condensation Resistant
	TC80XX-XXXXXXEXX	Е	Expansion Connector Behind Rear Bezel
Custom	TC80XX-XXXXXXEIN	IN	International
	TC80XX-XXXXXXENA	NA	North America



### **TC8000 Configurations Available**



SKU Category	Features
Base	Sensors Accelerometer only
Condensation Resistant	Includes everything in a base unit as well as: Added sensors Digital compass Gyroscope Added features Condensation resistant desiccant pack
Premium	Includes everything in a base unit as well as: Added sensors Proximity sensor (2D imager configurations only) Digital compass Gyroscope Added features 8MP camera HF RFID Radio with NFC Increased memory 1 GB RAM / 8 GB Flash or 2 GB RAM / 16 GB Flash (Factory Order, available Dec, 2016)
Expansion	Includes everything in a premium unit as well as: Added features Expansion connector for 3 <sup>rd</sup> party hardware modules



### **TC8000 Data Capture Methods**



**TC8000-A** 1D Standard Range Laser

### Scan Engines

TC8000-A	SE965 1D Standard Range Laser		
TC8000-1	SE4750 2D Standard Range Imager		
TC8000-2	SE4750 2D Medium Range Imager		
TC8000-3	SE4850 2D Extended Range Imager (Bookable now, available Dec, 2016)		

TC8000-1 Standard Range Imager





TC8000-2 Medium Range Imager

# TC8000 Accessories Guide



### **Cradle options**



### Single Slot Cradle w/Spare Battery Charger:

**CRD-TC8X-2SUCHG-01:** Single slot USB Cradle, w/spare battery charging, charges one device and one spare battery.

Allows USB communication to the device with an additional micro-USB cable.

**Requires:** Power Supply **PWR-BGA12V50W0WW**, DC Line Cord **CBL-DC-388A1-01** and Country Specific 3 wire AC Line Cord.

# Additional accessories for single slot cradle



#### 25-124330-01R

Micro-USB to USB Cable for single slot cradle



### PWR-BGA12V50W0WW

Level VI AC/DC Power Supply (Brick, replacement for PWRS-14000-148R) **AC Input:** 100-240V, 2.4A **DC Output:** 12V, 4.16A, 50W <u>Requires:</u> DC line cord and Country specific grounded AC line cord.



### CBL-DC-388A1-01

DC Line Cord for running the single slot cradles or battery chargers from a single Level VI power supply PWR-BGA12V50W0WW, Level VI replacement for PWRS-14000-148R.



#### 23844-00-00R

US AC line cord, 7.5 feet long, grounded, three wire for power supplies.

**Note:** additional cradle configurations are available via a custom product request. In addition, spare cradle cups are available as service spare parts.

# Mount options for single slot cradle



**CRD-TC8X-2SUCHG-01:** Single slot USB Cradle, w/spare battery charger, allows charging one device and one spare battery. Allows USB communication to the device with an additional micro-USB cable.

# Desktop bracket for single slot cradle



#### BRKT-SCRD-SSDK-01

TC8000 Desk Mounting Bracket for ShareCradle. Allows to install the Single Slot Cradle w/Spare Battery Charger on a flat surface. (i.e. desktop). **Includes:** Two-slot cradle desk plate for bracket (BRKT-SCRD-SSPL-01) and stands for desk plate (BRKT-SCRD-DKST-01). **Requires:** Single slot ShareCradle w/spare battery charger.

### **Cradle options**



### **Multi-Slot Cradle options:**

CRD-TC8X-5SCHG-01: 5Slot Charge Only Cradle, charges up to five devices.

**CRD-TC8X-5SETH-01:** 5Slot Ethernet Cradle, charges up to five devices and provides Ethernet communication.

**CRD-TC8X-5SC4BC-01:** 4Slot Charge Only Cradle with 4Slot Spare Battery Charger, charges up to 4 devices and up to 4 spare batteries on the same cradle.

**CRD-TC8X-5SE4BC-01:** 4Slot Ethernet Cradle with 4Slot Spare Battery Charger, charges up to 4 devices and up to 4 spare batteries on the same cradle and provides Ethernet communication.

All Cradles Require: Power Supply PWR-BGA12V108W0WW, DC Cord CBL-DC-381A1-01 and Country Specific 3 wire AC Line Cord. Additional accessories for multi-slot cradles



#### PWR-BGA12V108W0WW

Level VI AC/DC Power Supply (Brick, Replacement for PWRS-14000-241R) **AC Input:** 100-240V, 2.8A **DC Output:** 12V, 9A, 108W <u>Requires:</u> DC line cord and Country specific grounded AC line cord.



#### CBL-DC-381A1-01

DC Line Cord for running multi-slot cradles from a single Level VI power supply PWR-BGA12V108W0WW, Level VI replacement for PWRS-14000-241R



#### 23844-00-00R

US AC line cord, 7.5 feet long, grounded, three wire for power supplies.

<u>Note:</u> Additional cradle configurations are available via a custom product request. In addition, spare cradle cups are available as service spare parts.

### **Mount options for multi-slot cradle**



CRD-TC8X-5SCHG-01: 5Slot Charge Only Cradle, charges up to five devices.

**CRD-TC8X-5SETH-01:** 5Slot Ethernet Cradle, charges up to five devices and provides Ethernet communication.

**CRD-TC8X-5SC4BC-01:** 4Slot Charge Only Cradle with 4Slot Spare Battery Charger, charges up to 4 devices and up to 4 spare batteries on the same cradle.

**CRD-TC8X-5SE4BC-01:** 4Slot Ethernet Cradle with 4Slot Spare Battery Charger, charges up to 4 devices and up to 4 spare batteries on the same cradle and provides Ethernet communication.

### Desktop bracket for multi-slot cradle



### BRKT-SCRD-MSDK-01

TC8000 Desk Mounting Bracket for ShareCradle. Allows to install any Multi-Slot cradle on a flat surface. (i.e. desktop). Includes: Multi-Slot cradle desk plate for bracket (BRKT-SCRD-MSPL-01) and stands for desk plate (BRKT-SCRD-DKST-01). Requires: Multi-Slot ShareCradle.

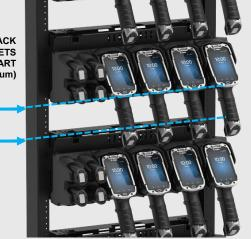
### **Step 1:** Choose a charging method Mount options for multi-slot cradle



#### MAXIMUM DENSITY RACK MOUNTED SOLUTION:

The Rack/Wall Mount Bracket have been optimized to work on a standard 19-inch rack, maximized density. The brackets can also be configured in different angles for maximum flexibility.

SPACE RACK BRACKETS 3.5" APART (minimum)



# Rack/Wall bracket for multi-slot cradle



#### **BRKT-SCRD-SMRK-01**

Rack/Wall mounting bracket, allows to install any Single Slot or Multi-Slot cradle on a wall or a 19" IT rack. The bracket also allows to install up to four 4Slot Spare Battery Chargers together on a wall or standard 19" IT rack.

#### Compatible with all multi-slot cradle options:

**CRD-TC8X-5SCHG-01:** 5Slot Charge Only Cradle, charges up to five devices.

**CRD-TC8X-5SETH-01:** 5Slot Ethernet Cradle, charges up to five devices and provides Ethernet communication.

**CRD-TC8X-5SC4BC-01:** 4Slot Charge Only Cradle with 4Slot Spare Battery Charger, charges up to 4 devices and up to 4 spare batteries on the same cradle.

**CRD-TC8X-5SE4BC-01:** 4Slot Ethernet Cradle with 4Slot Spare Battery Charger, charges up to 4 devices and up to 4 spare batteries on the same cradle and provides Ethernet communication.

### Step 2: **Choose battery / battery charging accessories**

### **Spare Battery options**

### 6700 mAh Batterv



### BTRY-TC8X-67MA1-01

PowerPrecision+ Spare Lithium Ion battery, 6700 mAh. Advanced new battery technology, provides a higher level of intelligence (State of Charge and State of Health) to deliver maximum performance.

### **Accessories for 4-slot battery charger:**



### PWR-BGA12V50W0WW

Level VI AC/DC Power Supply (Brick, Replacement for PWRS-14000-148R) AC Input: 100-240V, 2.4A **DC Output:** 12V, 4.16A, 50W **Requires:** DC line cord and Country specific grounded AC line cord.



### CBL-DC-388A1-01

DC Line Cord for running the single slot cradles or battery chargers from a single Level VI power supply PWR-BGA12V50W0WW, Level VI replacement for PWRS-14000-148R.



### **Spare Battery Charging Options:**

### SAC-TC8X-4SCHG-01

4-slot battery charger, charges four spare batteries.

**Requires:** Power Supply PWR-BGA12V50W0WW. DC Line Cord CBL-DC-388A1-01 and Country Specific 3 wire AC Line Cord

### CBL-DC-523A1-01

DC "Y" Line Cord for running two SAC-TC8X-4SCHG-01 battery chargers with a single Level VI power supply PWR-BGA12V108W0WW, Level VI replacement for PWRS-14000-241R.

### PWR-BGA12V108W0WW

Level VI AC/DC Power Supply (Brick, Replacement for PWRS-14000-241R) AC Input: 100-240V, 2.8A **DC Output:** 12V, 9A, 108W Requires: DC line cord and Country specific grounded AC line cord.

### 23844-00-00R

US AC line cord, 7.5 feet long, grounded, three wire for power supplies.







### **Step 2:** Choose battery / battery charging accessories


### **Mount options for battery charger**



#### **RACK/WALL MOUNT BATTERY SOLUTION:**

The Rack/Wall Mount Bracket can be used to mount **FOUR 4-slot battery chargers** for a combined charging of 16 batteries on a single bracket.

### **Rack/Wall bracket for battery chargers**



### BRKT-SCRD-SMRK-01

Rack/Wall mounting bracket, allows to install any Single Slot or Multi-Slot cradle on a wall or a 19" IT rack. The bracket also allows to install up to four 4Slot Spare Battery Chargers together on a wall or standard 19" IT rack.

### **Step 3:** Choose cables/adapters

### **Cable / Adapter options**

### **USB/Charging Cable**

#### CBL-TC8X-USBCHG-01

Provides USB communication to the device. **Requires:** Power supply **PWR-BUA5V16W0WW**, DC Line Cord **CBL-DC-383A1-01** and ungrounded country specific AC line cord.

### **Audio Cables**



#### CBL-TC8X-AUDQD-01

Audio adapter cable, compatible with quickdisconnect wired headsets, for voicedirected picking and PTT applications. Requires: QD headset.



#### CBL-TC8X-AUDBJ-01

Audio adapter cable, compatible with 3.5mm wired headsets, recommended for PTT applications <u>only.</u> <u>Requires:</u> 3.5mm headset.

#### PWR-BUA5V16W0WW



Level VI AC/DC Power Supply (Brick, Replacement for PWRS-14000-249R) **AC Input:** 100-240V, 0.6A **DC Output:** 5.4V, 3A, 16W <u>Requires:</u> DC line cord and Country specific un-grounded AC line cord.

#### CBL-DC-383A1-01



#### DC Line Cord for running single slot cradles or charging cables from a single Level VI power supply PWR-BUA5V16W0WW, Level VI replacement for PWRS-14000-249R



### 50-16000-182R

US AC line cord, un-grounded, two-wire.





HSDT-35MM-PTVP-01 Over the ear headset with/MIC and PTT-3.5mm

RCH51 Rugged wired headset with quick-disconnect

### Step 4: **Choose carrying accessories**

### **Carrying options**

### **Quick-draw Holster**



### SG-TC8X-QDHLST-01

Soft material holster, side loop accommodates a full sized stylus (SG-TC7X-STYLUS-03). Requires: Universal belt.





#### SG-TC8X-PMHLST-01

Soft material holster, side loop accommodates a full sized stylus (SG-TC7X-STYLUS-03). Allows to use the device with a wired headset and enables to use the device on free-hands scanning mode. Requires: Universal shoulder strap or universal belt.



Universal belt for fabric holster.



OR

## WA6010

Universal shoulder strap for fabric holster.



### **Belt for holster** 11-08062-02R

Universal belt for fabric holster.

### **Step 4:** Choose carrying accessories

### **Free-hands scanning mode**

SG-TC8X-PMHLST-01: Presentation Holster

The TC8000 senses that a box has been waved in front of it, using its proximity sensor, and activates the scan engine to decode the barcode.

The holster signals the TC8000 to activate the proximity sensor for hands free presentation scanning.

#### HANDS-FREE PRESENTATION SCANNING FROM THE HIP

Users can place a TC8000 in a holster for hands free scanning. Simply pass box in front of the TC8000 and it will decode the barcode automatically.



### **Step 5:** Choose additional mounting options

### **TC8000 Mounting accessories for proximity scanning**

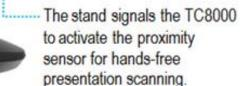
### **Desktop Stand**



#### MNT-TC8X-DKPH-01

Un-powered desktop presentation stand. Allows to use the device on a flat surface (i.e. desktop) and allows to use the device on hands-free scanning mode.





THE OWNER

#### HANDS-FREE SCANNING

Simply present an item in front of the TC8000 and it will decode the barcode automatically.

### **Step 5:** Choose additional mounting options

### **TC8000 Mounting accessories for proximity scanning**

### **Cart Mount**

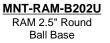


### MNT-TC8X-CMKT-01

Un-powered cart mount. Allows installing the TC8000 on carts with up to 2" diameter rail/bar and allows using the device on hands-free scanning mode.

Includes: TC8000 Cart Holder (MNT-TC8X-CTPH-01), RAM Small Tough-Claw with 1" Diameter Ball (MNT-RAM-B400U), RAM Double Socket Arm (MNT-RAM-B201U) and RAM 2.5" Round Ball Base (MNT-RAM-B202U); required for installation.







MNT-RAM-B201U RAM Double Socket Arm



MNT-RAM-B400U RAM Small Tough-Claw with 1" Diameter Ball





The mount signals the TC8000 to activate the proximity sensor for hands-free presentation scanning.

The TC8000 senses that a box has been placed in front of it, using its proximity sensor, and activates the scan engine.

#### HANDS-FREE SCANNING

Simply pass box in front of the TC8000 and it will decode the barcode automatically. With the user's hands free, they can quickly move from box to box.

### **Step 5:** Choose additional mounting options

### **TC8000 Other Mounting accessories**

### **Forklift Mount**



MNT-TC8X-FLCH-01 Forklift Holder for TC8000

#### MNT-TC8X-FMKT6-01

Un-powered Forklift Mount. Allows installing the TC8000 on a roll bar or square surface of a forklift and allows to use the device on landscape or portrait mode. Includes: Forklift Holder (MNT-TC8X-FLCH-01), Clamp Mount (3PTY-PCLIP-215677) and 6" Pedestal Arm with 90° Offset (3PTY-PCLIP-215885).

### MNT-TC8X-FMKT8-01

Un-powered Forklift Mount. Allows installing the TC8000 on a roll bar or square surface of a forklift and allows to use the device on landscape or portrait mode. Includes: Forklift Holder (MNT-TC8X-FLCH-01), Clamp Mount (3PTY-PCLIP-215677) and 8" Pedestal Arm with 90° Offset (3PTY-PCLIP-215886).



3PTY-PCLIP-215885 6" Pedestal Mount w/90° Offset



3PTY-PCLIP-215886 8" Pedestal Mount w/90° Offset



<u>3PTY-PCLIP-215677</u> Forklift Clamp Mount



### **Step 6:** Choose other accessories

### **Additional accessories**


### **Hand Strap**



**Wrist Lanyard** 

### 50-12500-066

Wrist Lanyard. Convenient lanyard-style wrist strap allows for users to keep hands free to perform tasks and handle objects.



### **Screen Protector**



### MISC-TC8X-SCRN-01

Pack of 5 spare plastic guards for TC8000.